


From microsaws to nanodrills: Laser pulses act as subtle machining tools

February 26 2021



Fused silica wafer with thickness of 350 um with high-quality glass vias of diameters between 0.25 mm and 6 mm fabricated by selective laser etching. Credit: Daniel Flamm et al, Structured light for ultrafast laser micro- and nanoprocessing, *Optical Engineering* (2021). DOI: 10.1117/1.OE.60.2.025105

If light is strongly concentrated in time and space, resulting in extreme photon densities, it can enable interaction with all conceivable materials. By using these ultrashort laser foci, even transparent materials can be modified, even though they ordinarily would not interact. Short, focused laser pulses can overcome this transparency and allow energy to be




deposited completely contact-free. The exact response of the material to the radiation can be very diverse, ranging from marginal refractive index changes to destructive microscale explosions that evacuate entire areas.

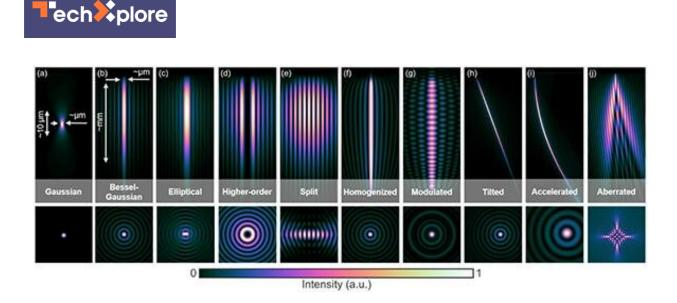
Using the <u>laser pulses</u> for optical machining allows for equally diverse material modification, such as separating or joining using the same laser system. Due to the extremely short exposure time and low degree of thermal diffusion, neighboring areas remain completely unaffected, enabling true micron-scale material processing.

In "Structured light for ultrafast laser micro- and nanoprocessing" by Daniel Flamm et al, various concepts are presented for manipulating the spatial distribution of laser light at the focus in such a way that particularly efficient and, thus, industrially suitable processing strategies can be applied. For example, customized nondiffracting beams, generated by holographic axicons, can be used to modify glass sheets up to millimeter scales using single passes and feed rates of up to a meter per second. The application of this concept to curved substrates and the development of a laser-based glass tube cutting is a groundbreaking advance. This capability has long been needed by the medical industry for the fabrication of glass items such as syringes, vials and ampoules. The machined surfaces produce excellent edge quality and are free from micro debris, to meet the demands of the consumer and medical industry.





Cutting of glass tubes with complex inner and outer contours. Credit: Daniel Flamm et al.



Menu of diffracting, nondiffracting, and quasi nondiffracting beams designed for transparent materials processing. Credit: Daniel Flamm, et al.

This paper also demonstrates the potential of a newly introduced 3-Dbeam-splitter concept. Here, 13 identical copies of the original focus are distributed across the three-dimensional working volume using a single focusing objective, serving to increase the effective volume of a weld seam. The material's response to the pulse is directly measured using transverse pump-probe microscopy confirming a successful energy deposition with 13 individual absorption zones. The conducted experiment represents a prime example of three-dimensional parallel processing based on structured light concepts and demonstrates increased throughput scaling by exploiting the performance of highpower, ultrashort pulsed <u>laser</u> systems.

The broad accessibility of liquid crystal displays and their application to beam shaping using holography has also led the materials processing community to adopt structured light concepts. However, these approaches have not yet been translated into industrial processing, mainly because such displays cannot handle high optical powers and



energies as well as the high programming effort required to construct digital holograms.

This paper was able to report significant progress on this front. With the presented double illumination concept, the liquid crystal display modulates both amplitude and phase of the illuminating optical field. By applying digital amplitude masks, arbitrary intensity profiles can be generated, offering benefits for formation of high spatial frequency, fine metal masks. The adapted flat-top intensity profiles depicted in the manuscript are generated without using complex Fourier coding strategies, making the <u>concept</u> a promising candidate for future digital optical processing heads.

More information: Daniel Flamm et al, Structured light for ultrafast laser micro- and nanoprocessing, *Optical Engineering* (2021). <u>DOI:</u> <u>10.1117/1.OE.60.2.025105</u>

Provided by SPIE

Citation: From microsaws to nanodrills: Laser pulses act as subtle machining tools (2021, February 26) retrieved 3 May 2024 from <u>https://techxplore.com/news/2021-02-microsaws-nanodrills-laser-pulses-subtle.html</u>

This document is subject to copyright. Apart from any fair dealing for the purpose of private study or research, no part may be reproduced without the written permission. The content is provided for information purposes only.